

Lake View Charter School

4672 County Road N, Orland, CA 95963 * (916) 241-8667 * Grades TK-12 Julie Haycock, Principal/Executive Director

julie.haycock@lakeviewcharter.org https://lakeviewcharter.org/

2019-20 School Accountability Report Card Published During the 2020-21 School Year



Lake View Elementary
School District

4672 County Road N

Orland, CA 95963

(530) 865-1255

https://www.lakeschool.org/

District Administration

Nikol Baker, Superintendent Dear Families of Lake View Charter School,

At Lake View Charter School, we take great pride in being able to offer our students flexible individualized learning experiences through our many unique programs. It is our hope that you will find resources, school contacts, and local support of value to you and your family. We are here to support and inspire the community within our school and all families on an educational journey with their children.

Sincerely,

Julie Haycock
Principal/Executive Director, Lake View Charter School

Contact

Lake View Charter School 4672 County Road N Orland, CA 95963-8103

Phone: 916-241-8667

Email: julie.haycock@lakeviewcharter.org



California Department of Education

By February 1 of each year, every school in California is required by state law to publish a School Accountability Report Card (SARC). The SARC contains information about the condition and performance of each California public school. Under the Local Control Funding Formula (LCFF) all local educational agencies (LEAs) are required to prepare a Local Control and Accountability Plan (LCAP), which describes how they intend to meet annual school-specific goals for all pupils, with specific activities to address state and local priorities. Additionally, data reported in an LCAP is to be consistent with data reported in the SARC.

- For more information about SARC requirements, see the California Department of Education (CDE) SARC web page at https://www.cde.ca.gov/ta/ac/sa/.
- For more information about the LCFF or LCAP, see the CDE LCFF web page at https://www.cde.ca.gov/fg/aa/lc/.
- For additional information about the school, parents/guardians and community members should contact the school principal or the district office.

DataQuest

DataQuest is an online data tool located on the CDE DataQuest web page at https://dq.cde.ca.gov/dataquest/ that contains additional information about this school and comparisons of the school to the district and the county. Specifically, DataQuest is a dynamic system that provides reports for accountability (e.g., test data, enrollment, high school graduates, dropouts, course enrollments, staffing, and data regarding English learners).

California School Dashboard

The California School Dashboard (Dashboard) https://www.caschooldashboard.org/ reflects California's new accountability and continuous improvement system and provides information about how LEAs and schools are meeting the needs of California's diverse student population. The Dashboard contains reports that display the performance of LEAs, schools, and student groups on a set of state and local measures to assist in identifying strengths, challenges, and areas in need of improvement.

Contact Information (School Year 2020–2021)

District Contact Information (School Year 2020-21)	
District Name	Lake Elementary School District
Phone Number	(530) 865-1255
Superintendent	Nikol Baker
Email Address	nbaker@lakeschool.org
Website	www.lakeschool.org

School Contact Information	
(School Year 2020-2021)	
School Name	Lake View Charter School
Street	4672 County Road N
City, State, Zip	Orland, CA 95963-8103
Phone Number	(916) 241-8667
Principal	Julie Haycock, Principal/Executive Director
Email Address	julie.haycock@lakeviewcharter.org
Website	http://lakeviewcharterschool.org/
County-District-School (CDS) Code	11625960139550

ABOUT OUR SCHOOL

Lake View Charter School (LVCS) opened in the fall of the 2019-20 school year. Lake View Charter School is a WASC accredited, non-classroom based public charter school authorized by Lake Elementary School District in Glenn County serving approximately 500 students in Glenn, Colusa, Butte, Lake, Mendocino, and Tehama Counties from transitional kindergarten through 12th-grade. We take great pride in being able to offer our students flexible personalized learning experiences through our many unique and dynamic programs. Our school values and supports parent choice and personalized learning for all students.

LVCS Home School Teachers (HST's) are California credentialed teachers who partner with families to nurture, guide and enhance a student's educational needs. A focus of collaboration with academic achievement and the development of the whole child with personalized learning is pivotal.

At Lake View Charter, we have goals for our students that are known as Schoolwide Learner Outcomes (SLOs). SLOs are a part of our school culture: they reflect our school vision, the College and Career Readiness standards, and the education of the whole child.

The Junior High Virtual Academy (JHVA) and High School Virtual Academy (HSVA) were developed this year to support students. Both programs were developed to teach live online instruction providing standards aligned courses by credentialed teachers.

LVCS teachers collaborate with parents/learning coaches to create Learning Plans for students each learning period that outlines the lessons to be completed during a specified time frame. All students have access to online all access curriculum as well as curriculum to support educational standards. Internal benchmark diagnostic assessment data gathered from a computerized adaptable test, taken each fall, winter and spring, for grades TK-12, pinpoints the proficiency level of students across a range of subjects. The benchmark diagnostic assessments are specifically designed to provide meaningful information for gauging student progress toward mastery of the skills measured by the summative assessments. This data along with learning styles are used to build the individualized learning path for each student to target specific learning objectives and standards. Regular assessment determines the level of mastery and individualizing the Learning Plan helps students progress quickly.

Teachers can provide instruction and support either in person or online through web-conference platforms. This tool allows for teacher collaboration and instruction by using video, voice, text, and shared writing space. Students have twenty-four hour access to all curricula, and learning can take place at a variety of locations according to student and family preference, including libraries and the students' residences.

LVCS has implemented an online direct instruction platform (four to six week direct instruction, intervention courses for mathematics and language arts), and other programs so that all students have the critical thinking skills to be successful in college and career pathways. LVCS's tiered level of support is robust and differentiated for different learning styles. LVCS is continuously planning and adjusting programs to meet the needs of the student population served. Lake View Charter School's leadership and staff look forward to continuing their collaboration with the district in providing an option to students looking for an Independent study/homeschool program.

OUR MISSION

The mission of Lake View Charter School is to develop the individual gifts of students in Glenn County and adjacent counties to become proficient in Common Core State Standards and become critical thinkers, responsible citizens and innovative leaders prepared for academic and real-life achievement in the 21st Century. The mission will be accomplished in a personalized environment that fosters successful achievement through quality, personalized, standards-based education, which could include online coursework, offline textbook work, and unique hands-on and experiential learning experiences facilitated in partnership with students, parents, staff, and community.

OUR VISION

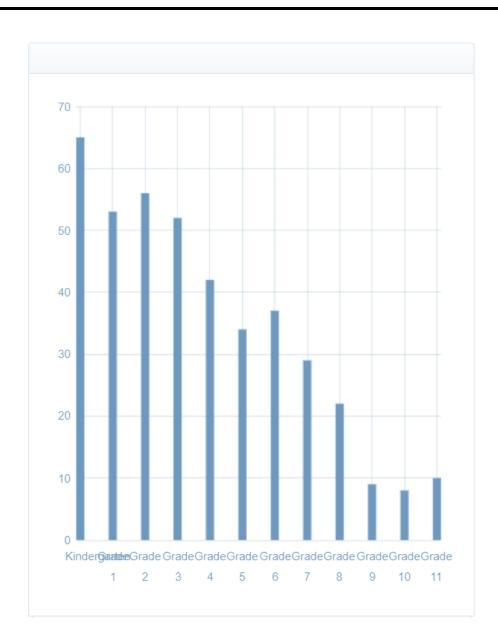
Lake View develops the individual gifts of students to become critical thinkers, responsible citizens, and innovative leaders prepared for academic and real-life success in the 21st century.

LAKE VIEW STUDENTS ARE:

- Navigators of the Digital World Navigators of the digital world who are proficient in the use of technology, media, and online resources.
- Self-Directed Self-directed and motivated students who are able to set attainable goals to achieve academic success.
- Personalized Learners Personalized learners who are able to thrive in the style of education that best fits their individual needs.
- Independent Critical Thinkers Independent critical thinkers who have the ability to problem solve, take ownership, and apply their knowledge to a variety of problems.
- Responsible Citizens Responsible citizens who demonstrate integrity and respect while actively seeking knowledge of local and global issues.

Student Enrollment by Grade Level (School Year 2019–2020)

	de Lever (School Year 2019–2020)
Grade Level	Number of Students
Kindergarten	65
Grade 1	53
Grade 2	56
Grade 3	52
Grade 4	42
Grade 5	34
Grade 6	37
Grade 7	29
Grade 8	22
Grade 9	9
Grade 10	8
Grade 11	10
Total Enrollment	417



Student Enrollment by Student Group (School Year 2019–2020)

Student Group	Percent of Total Enrollment
Black or African American	1.20 %
American Indian or Alaska Native	1.00 %
Asian	0.50 %
Filipino	%
Hispanic or Latino	11.00 %
Native Hawaiian or Pacific Islander	%
White	77.00 %
Two or More Races	7.40 %
Student Group (Other)	Percent of Total Enrollment
Socioeconomically Disadvantaged	50.10 %
English Learners	1.20 %
Students with Disabilities	8.60 %
Foster Youth	0.20 %
Homeless	2.20 %

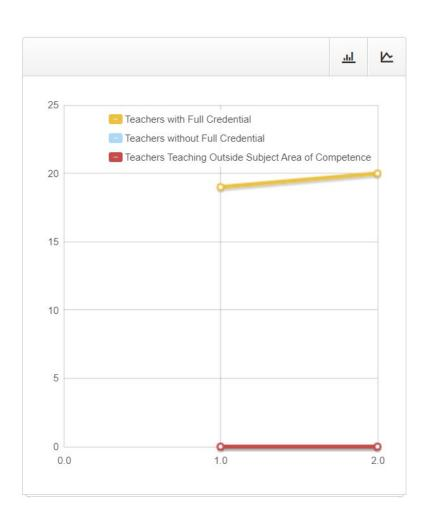
State Priority: Basic

The SARC provides the following information relevant to the State priority: Basic (Priority 1):

- Degree to which teachers are appropriately assigned and fully credentialed in the subject area and for the pupils they are teaching;
- Pupils have access to standards-aligned instructional materials; and
- School facilities are maintained in good repair

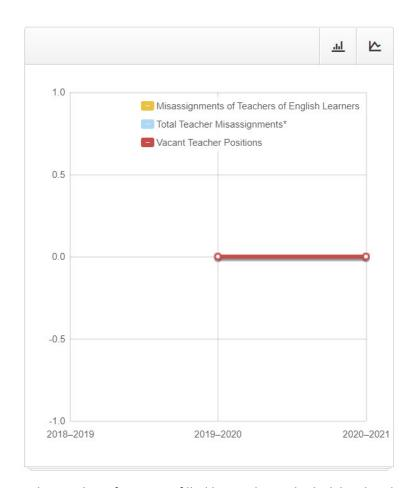
Teacher Credentials

Teachers	School 2018– 2019	School 2019– 2020	School 2020– 2021	District 2020– 2021
With Full Credential		19	20	
Without Full Credential		0	0	
Teachers Teaching Outside Subject Area of Competence (with full credential)		0	0	



Teacher Misassignments and Vacant Teacher Positions

Indicator	2018– 2019	2019– 2020	2020– 2021
Misassignments of Teachers of English Learners		0	0
Total Teacher Misassignments*		0	0
Vacant Teacher Positions		0	0



Note: "Misassignments" refers to the number of positions filled by teachers who lack legal authorization to teach that grade level, subject area, student group, etc.

* Total Teacher Misassignments includes the number of Misassignments of Teachers of English Learners.

Quality, Currency, Availability of Textbooks and Other Instructional Materials (School Year 2020–2021)

Year and month in which the data were collected: August 2020

Subject	Textbooks and Other Instructional Materials/year of Adoption	From Most Recent Adoption?	Percent Students Lacking Own Assigned Copy
Reading/Language Arts	Embark (tk) K12 (grades k-5) Calvert/Edmentum (grades k-5) Lincoln Empowered (grades tk-5) Acellus (grades k-8) McGraw Hill (grades tk-8) RedBird Math/ELA (grades k-7) Odysseyware (grades 3-8) EdMentum OPEd Academy (grades 6-8) Edgenuity (grades 6-12) StrongMind (grades 6-8) FuelEd (grades 6-8) BrightThinker (grades 3-8)	Yes	0.00 %
Mathematics	Embark (tk) K12 (grades k-5) Calvert/Edmentum (grades k-5) Lincoln Empowered (grades tk-8) Acellus (grades k-8) McGraw Hill (grades tk-8) RedBird Math/ELA (grades k-7) ALEKS (grades 3-8) Odysseyware (grades 3-8) EdMentum OPEd Academy (grades 6-8) Edgenuity (grades 6-12) StrongMind (grades 6-8) FuelEd(grades 6-8) BrightThinker (grades 3-8)	Yes	0.00 %
Science	Embark (tk) K12 (grades k-5) Calvert/Edmentum (grades k-5) Lincoln Empowered (grades tk-8) Acellus (grades k-8) McGraw Hill (grades tk-8) ALEKS (grades 3-8) Odysseyware (grades 3-8) EdMentum OPEd Academy (grades 6-8) Edgenuity (grades 6-12) StrongMind (grades 6-8) FuelEd (grades 6-8) BrightThinker (grades 3-8)	Yes	0.00 %

Subject	Textbooks and Other Instructional Materials/year of Adoption	From Most Recent Adoption?	Percent Students Lacking Own Assigned Copy
History-Social Science	Embark (tk) K12 (grades k-5) Calvert/Edmentum (grades k-5) Lincoln Empowered (grades tk-8) Acellus (grades k-8) McGraw Hill (grades tk-8) ALEKS (grades 3-8) Odysseyware (grades 3-8) EdMentum OPEd Academy (grades 6-8) Edgenuity (grades 6-12) StrongMind (grades 6-8) FuelEd (grades 6-8) BrightThinker (grades 3-8)	Yes	0.00 %
Foreign Language	McGraw Hill Odysseyware EdMentum OPEd Academy Edgenuity StrongMind FuelEd BrightThinker	Yes	0.00 %
Health	K12 (grades K-5, PE only) Lincoln Empowered (grades tk-8) Acellus (grades k-8) McGraw Hill (grades tk-12) Odysseyware (grades 7-8) EdMentum OPEd Academy(grades 6-12) Edgenuity (grades 6-12) StrongMind (grades 6-12) FuelEd (grades 6-12) BrightThinker (grades 3-6)	Yes	0.00 %
Visual and Performing Arts	Acellus (grades 9-12) McGraw Hill (grades 9-12) -Odysseyware (grades 9-12) EdMentum OPEd Academy(grades 9-12) Edgenuity (grades 9-12) StrongMind (grades 9-12) FuelEd (grades 9-12) BrightThinker (grades 9-12) FuelEd BrightThinker	Yes	0.0 %

Subject	Textbooks and Other Instructional Materials/year of Adoption	From Most Recent Adoption?	Percent Students Lacking Own Assigned Copy
Science Lab Equipment (Grades 9-12)	N/A	N/A	0.0 %

School Facility Conditions and Planned Improvements

Lake View Charter School is a non-classroom-based charter school.

State Priority: Pupil Achievement

The SARC provides the following information relevant to the State priority: Pupil Achievement (Priority 4):

- Statewide assessments (i.e., California Assessment of Student Performance and Progress [CAASPP] System, which includes the Smarter Balanced Summative Assessments for students in the general education population and the California Alternate Assessments [CAAs] for English language arts/literacy [ELA] and mathematics given in grades three through eight and grade eleven. Only eligible students may participate in the administration of the CAAs. CAAs items are aligned with alternate achievement standards, which are linked with the Common Core State Standards [CCSS] for students with the most significant cognitive disabilities); and
- The percentage of students who have successfully completed courses that satisfy the requirements for entrance to the University of California and the California State University, or career technical education sequences or programs of study.

CAASPP Test Results in ELA and Mathematics for All Students Grades Three through Eight and Grade Eleven Percentage of Students Meeting or Exceeding the State Standard

Lake View Charter School opened in the fall of 2019.

Subject	School 2018– 2019	School 2019– 2020	District 2018– 2019	District 2019– 2020	State 2018– 2019	State 2019– 2020
English Language Arts / Literacy (grades 3-8 and 11)	-1	N/A		N/A	50%	N/A
Mathematics (grades 3-8 and 11)		N/A		N/A	39%	N/A

Note: Cells with N/A values do not require data.

Note: The 2019–2020 data are not available. Due to the COVID-19 pandemic, Executive Order N-30-20 was issued which waived the requirement for statewide testing for the 2019–2020 school year.

Note: Percentages are not calculated when the number of students tested is ten or less, either because the number of students in this category is too small for statistical accuracy or to protect student privacy.

Note: ELA and mathematics test results include the Smarter Balanced Summative Assessment and the CAA. The "Percent Met or Exceeded" is calculated by taking the total number of students who met or exceeded the standard on the Smarter Balanced Summative Assessment plus the total number of students who met the standard (i.e., achieved Level 3-Alternate) on the CAAs divided by the total number of students who participated in both assessments.

CAASPP Test Results in ELA by Student Group Grades Three through Eight and Grade Eleven (School Year 2019–2020)

Student Group	Total Enrollment	Number Tested	Percent Tested	Percent Not Tested	Percent Met or Exceeded
All Students	N/A	N/A	N/A	N/A	N/A
Male	N/A	N/A	N/A	N/A	N/A
Female	N/A	N/A	N/A	N/A	N/A
Black or African American	N/A	N/A	N/A	N/A	N/A
American Indian or Alaska Native	N/A	N/A	N/A	N/A	N/A
Asian	N/A	N/A	N/A	N/A	N/A
Filipino	N/A	N/A	N/A	N/A	N/A
Hispanic or Latino	N/A	N/A	N/A	N/A	N/A
Native Hawaiian or Pacific Islander	N/A	N/A	N/A	N/A	N/A
White	N/A	N/A	N/A	N/A	N/A
Two or More Races	N/A	N/A	N/A	N/A	N/A
Socioeconomically Disadvantaged	N/A	N/A	N/A	N/A	N/A
English Learners	N/A	N/A	N/A	N/A	N/A
Students with Disabilities	N/A	N/A	N/A	N/A	N/A
Students Receiving Migrant Education Services	N/A	N/A	N/A	N/A	N/A
Foster Youth	N/A	N/A	N/A	N/A	N/A
Homeless	N/A	N/A	N/A	N/A	N/A

Note: The 2019–2020 data are not available. Due to the COVID-19 pandemic, Executive Order N-30-20 was issued which waived the requirement for statewide testing for the 2019–2020 school year.

CAASPP Test Results in Mathematics by Student Group Grades Three through Eight and Grade Eleven (School Year 2019–2020)

Student Group	Total Enrollment	Number Tested	Percent Tested	Percent Not Tested	Percent Met or Exceeded
All Students	N/A	N/A	N/A	N/A	N/A
Male	N/A	N/A	N/A	N/A	N/A
Female	N/A	N/A	N/A	N/A	N/A
Black or African American	N/A	N/A	N/A	N/A	N/A
American Indian or Alaska Native	N/A	N/A	N/A	N/A	N/A
Asian	N/A	N/A	N/A	N/A	N/A
Filipino	N/A	N/A	N/A	N/A	N/A
Hispanic or Latino	N/A	N/A	N/A	N/A	N/A
Native Hawaiian or Pacific Islander	N/A	N/A	N/A	N/A	N/A
White	N/A	N/A	N/A	N/A	N/A
Two or More Races	N/A	N/A	N/A	N/A	N/A
Socioeconomically Disadvantaged	N/A	N/A	N/A	N/A	N/A
English Learners	N/A	N/A	N/A	N/A	N/A
Students with Disabilities	N/A	N/A	N/A	N/A	N/A
Students Receiving Migrant Education Services	N/A	N/A	N/A	N/A	N/A

Student Group	Total Enrollment	Number Tested	Percent Tested	Percent Not Tested	Percent Met or Exceeded
Foster Youth	N/A	N/A	N/A	N/A	N/A
Homeless	N/A	N/A	N/A	N/A	N/A

Note: The 2019–2020 data are not available. Due to the COVID-19 pandemic, Executive Order N-30-20 was issued which waives the requirement for statewide testing for the 2019–2020 school year.

CAASPP Test Results in Science for All Students Grades Five, Eight and High School Percentage of Students Meeting or Exceeding the State Standard

Subject	School	School	District	District	State	State
	2018–	2019–	2018–	2019–	2018–	2019–
	2019	2020	2019	2020	2019	2020
Science (grades 5, 8, and high school)		N/A		N/A		N/A

Note: Cells with N/A values do not require data.

Note: The 2019–2020 data are not available. Due to the COVID-19 pandemic, Executive Order N-30-20 was issued which waived the requirement for statewide testing for the 2019–2020 school year.

Note: The new California Science Test (CAST) was first administered operationally in the 2018–2019 school year.

CAASPP Tests Results in Science by Student Group Grades Five, Eight and High School (School Year 2019–2020)

Student Group	Total Enrollment	Number Tested	Percent Tested	Percent Not Tested	Percent Met or Exceeded
All Students	N/A	N/A	N/A	N/A	N/A
Male	N/A	N/A	N/A	N/A	N/A
Female	N/A	N/A	N/A	N/A	N/A
Black or African American	N/A	N/A	N/A	N/A	N/A
American Indian or Alaska Native	N/A	N/A	N/A	N/A	N/A
Asian	N/A	N/A	N/A	N/A	N/A
Filipino	N/A	N/A	N/A	N/A	N/A

Student Group	Total Enrollment	Number Tested	Percent Tested	Percent Not Tested	Percent Met or Exceeded
Hispanic or Latino	N/A	N/A	N/A	N/A	N/A
Native Hawaiian or Pacific Islander	N/A	N/A	N/A	N/A	N/A
White	N/A	N/A	N/A	N/A	N/A
Two or More Races	N/A	N/A	N/A	N/A	N/A
Socioeconomically Disadvantaged	N/A	N/A	N/A	N/A	N/A
English Learners	N/A	N/A	N/A	N/A	N/A
Students with Disabilities	N/A	N/A	N/A	N/A	N/A
Students Receiving Migrant Education Services	N/A	N/A	N/A	N/A	N/A
Foster Youth	N/A	N/A	N/A	N/A	N/A
Homeless	N/A	N/A	N/A	N/A	N/A

Note: The 2019–2020 data are not available. Due to the COVID-19 pandemic, Executive Order N-30-20 was issued which waived the requirement for statewide testing for the 2019–2020 school year.

Career Technical Education (CTE) Programs (School Year 2019–2020)

Today's Career Tech Education (CTE) is a program of study integrating core academic knowledge with technical and occupational knowledge. Lake View Charter School continues to develop and implement Career Technical Education (CTE) pathways to help prepare students for rapidly shifting workplace requirements. In alignment with the statewide Doing What Matters Initiative (DWMI), we strive to develop a CTE program that is responsive to the needs of regional economies. We actively collaborate with local college and industry representatives to implement CTE course pathways, internships, and/or industry certificates that will help prepare students for the regional labor market needs. Upon completion of a CTE pathway, students have the knowledge base required to sit for and pass the exam leading to industry certification, giving them the opportunity to apply for a career-ready job. Our CTE program is also intended to prepare students for college simultaneously. As such, we are actively aligning our CTE courses with the University of California A-G subject-area requirements. Further, our CTE program provides access to all students regardless of gender, socio-economic status, special needs, and/or English proficiency.

Career Technical Education (CTE) Participation (School Year 2019–2020)

Lake View Charter School opened in the fall of 2019.

Measure	CTE Program Participation
Number of Pupils Participating in CTE	4
Percent of Pupils that Complete a CTE Program and Earn a High School Diploma	
Percent of CTE Courses that are Sequenced or Articulated Between the School and Institutions of Postsecondary Education	

Courses for University of California (UC) and/or California State University (CSU) Admission

Lake View Charter School opened in the fall of 2019.

UC/CSU Course Measure	Percent
2019–2020 Pupils Enrolled in Courses Required for UC/CSU Admission	100.00%
2018–2019 Graduates Who Completed All Courses Required for UC/CSU Admission	

State Priority: Other Pupil Outcomes

The SARC provides the following information relevant to the State priority: Other Pupil Outcomes (Priority 8):

• Pupil outcomes in the subject area of physical education

California Physical Fitness Test Results (School Year 2019–2020)

Lake View Charter School opened in the fall of 2019.

Cuada	Percentage of Students Meeting	Percentage of Students Meeting	Percentage of Students Meeting
	Four of Six Fitness Standards	Five of Six Fitness Standards	Six of Six Fitness Standards
Grade Level	See note below.	See note below.	See note below.

Note: Cells with N/A values do not require data.

Note: The 2019–2020 data are not available. Due to the COVID-19 pandemic, Executive Order N-56-20 was issued which waived the requirement to administer the physical fitness performance test for the 2019–2020 school year.

State Priority: Parental Involvement

The SARC provides the following information relevant to the State priority: Parental Involvement (Priority 3):

• Efforts the school district makes to seek parent input in making decisions for the school district and each school site

Opportunities for Parental Involvement (School Year 2020–2021)

Lake View Charter School ensures parents, legal guardians, and teachers have an opportunity to participate in our school in a variety of ways. Board meetings, parent education workshops, weekly Community Connection events and weekly staff office hours are posted on school websites, social media, and shared with all families in a weekly email. The board of directors includes parents/guardians of current or previous students who have a direct impact on the governance of the school. These

2019-20 School Accountability Report Card for Lake View Charter School 16

parent representatives provide insight as it is related to program planning, design, and implementation. By nature of our program, parents/guardians are directly involved in their student's education and may also assist with community events, park days, and other school-related activities such as curriculum swaps or book clubs. Parent satisfaction surveys are provided electronically to all parents annually in the spring. The surveys are developed specifically to assess parent input on effectiveness of all aspects of the school. In addition, the school has partnered with local community organizations and businesses to provide educational workshops, lessons, classes, and outreach that enrich the students' educational experience.

State Priority: Pupil Engagement

The SARC provides the following information relevant to the State priority: Pupil Engagement (Priority 5):

- High school dropout rates; and
- · High school graduation rates

Dropout Rate and Graduation Rate (Four-Year Cohort Rate)

Lake View Charter School opened in the fall of 2019.

Indicator	School 2016– 2017	School 2017– 2018	School 2018– 2019	District 2016– 2017	District 2017– 2018	District 2018– 2019	State 2016– 2017	State 2017– 2018	State 2018– 2019
Dropout Rate							9.10%	9.60%	9.00%
Graduation Rate							82.70%	83.00%	84.50%

State Priority: School Climate

The SARC provides the following information relevant to the State priority: School Climate (Priority 6):

- Pupil suspension rates;
- Pupil expulsion rates; and
- Other local measures on the sense of safety

Lake View Charter School opened in the fall of 2019.

Suspensions and Expulsions (data collected between July through June, each full school year respectively)

Rate	School 2017–2018	School 2018–2019	District 2017–2018	District 2018–2019	State 2017–2018	State 2018–2019
Suspensions			0.50%	2.60%	3.50%	3.50%
Expulsions			0.00%	0.00%	0.10%	0.10%

Suspensions and Expulsions for School Year 2019–2020 Only (data collected between July through February, partial school year due to the COVID-19 pandemic)

Rate	School 2019–2020	District 2019–2020	State 2019–2020
Suspensions			
Expulsions		1	

Note: The 2019–2020 suspensions and expulsions rate data are not comparable to prior year data because the 2019–2020 school year is a partial school year due to the COVID-19 crisis. As such, it would be inappropriate to make any comparisons in rates of suspensions and expulsions in the 2019–2020 school year compared to prior years.

School Safety Plan (School Year 2020–2021)

Lake View Charter School has a Comprehensive Safety Plan which is reviewed, updated, and discussed every fall before school resumes. The safety plan includes emergency procedures and contact information, evacuation routes, incident command system procedures, and an injury and illness prevention plan. LVCS approved the Comprehensive Safety Plan on December 9, 2020 for the upcoming 2020-2021 school year. The school employs Psychologists and Counselors to provide support in the event of a crisis. The Governing Board of LVCS recognizes that students and staff have the right to a safe and secure environment. Board policies have been created and adopted to support student safety. Board policies can be found on the school's website. All staff are required to complete safety training aligned with educational necessary content such as Mandated Reporting, Universal Precautions for Bloodborne Pathogens, Bullying Prevention, Sexual Harassment, and Suicide Prevention. LVCS is continually enhancing training and board policies as needed for both student and staff safety.

The information in this section is required to be in the SARC but is not included in the state priorities for LCFF.

Ratio of Pupils to Academic Counselor (School Year 2019–2020)

Lake View Charter School opened in the fall of 2019.

Title	Ratio
Pupils to Academic Counselor*	595.7

^{*}One full time equivalent (FTE) equals one staff member working full time; one FTE could also represent two staff members who each work 50 percent of full time.

Student Support Services Staff (School Year 2019–2020)

Lake View Charter School opened in the fall of 2019.

Title	Number of FTE* Assigned to School
Counselor (Academic, Social/Behavioral or Career Development)	0.70
Library Media Teacher (Librarian)	
Library Media Services Staff (Paraprofessional)	

Title	Number of FTE* Assigned to School	
Psychologist	1.20	
Social Worker		
Nurse	0.80	
Speech/Language/Hearing Specialist	0.70	
Resource Specialist (non-teaching)		
Other	9.20	

^{*}One full time equivalent (FTE) equals one staff member working full time; one FTE could also represent two staff members who each work 50 percent of full time.

Expenditures Per Pupil and School Site Teacher Salaries (Fiscal Year 2018–2019)

Lake View Charter School opened in the fall of 2019.

Level	Total Expenditures Per Pupil	Expenditures Per Pupil (Restricted)	Expenditures Per Pupil (Unrestricted)	Average Teacher Salary	
School Site					
District	N/A	N/A	N/A		
Percent Difference – School Site and District	N/A	N/A			
State	N/A	N/A	\$7750.12	\$71448.00	
Percent Difference – School Site and State	N/A	N/A			

Note: Cells with N/A values do not require data.

Types of Services Funded (Fiscal Year 2019–2020)

Lake View Charter School is funded by State resources that include the Local Control Funding Formula (LCFF). The purpose of the LCFF is to address the Eight State Priorities for all students. Lake View Charter School utilized the Learning Continuity Plan (LCP) and prior Learning Continuity and Attendance Plan (LCAP) to support actions that are carried out annually and continuously. The types of services that are funded include: instructional materials, provides comprehensive services to support students' academic development. Eligible students receive special education services to support their individualized Education Plan (IEP), students are provided resources such as technology and related educational materials. Counseling

services (Academic and Career), Specialized services include Foster Youth, Homeless, and Social-Economically Disadvantaged students, Parent Education, and Staff Professional Development.

Teacher and Administrative Salaries (Fiscal Year 2018–2019)

Lake View Charter School opened in the fall of 2019.

	er seneer opened ii	
Category	District Amount	State Average For Districts In Same Category
Beginning Teacher Salary		\$46,965
Mid-Range Teacher Salary		\$67,638
Highest Teacher Salary		\$88,785
Average Principal Salary (Elementary)		\$112,524
Average Principal Salary (Middle)		\$117,471
Average Principal Salary (High)		
Superintendent Salary		\$128,853
Percent of Budget for Teacher Salaries	28.00%	30.00%
Percent of Budget for Administrative Salaries	8.00%	6.00%

Professional Development

Lake View Charter School opened in the fall of 2019.

Measure	2018–	2019–	2020–
	2019	2020	2021
Number of school days dedicated to Staff Development and Continuous Improvement		14	14